

PRODUCT ENVIRONMENTAL PROFILE Environmental Product Declaration

XT2 Molded case Circuit Breaker with Ekip



| REGISTRATION NUMBE | R | IN COMPLIANCE WITH PCR-ED4-EN-2021 09 06 | | |
|--|---------------------------------------|--|--|--|
| ABBG-00070-V01.01-EN 5 | | SUPPLEMENTED BY PSR-0005-ED2-EN-2016 03 29 | | |
| VERIFIER ACCREDITATION NUMBER | | INFORMATION AND REFERENCE DOCUMENTS | | |
| VH42 | | www.pep-ecopassport.org | | |
| DATE OF ISSUE | | VALIDITY PERIOD | | |
| 12-2022 | | 5 years | | |
| INDEPENDENT VERIFIC | ATION OF THE DECLARATION AND DAT | A, IN COMPLIANCE WITH ISO 14025: 2006 | | |
| INTERNAL | EXTERNAL 🗵 | | | |
| THE PCR REVIEW WAS O | CONDUCTED BY A PANEL OF EXPERTS | CHAIRED BY JULIE ORGELET (DDEMAIN) | | |
| PEP ARE COMPLIANT W | /ITH XP C08-100-1 :2016 OR EN 50693:2 | | | |
| THE ELEMENTS OF THE PRESENT PEP CANNOT BE COMPARED WIT | | | | |
| DOCUMENT IN COMPLI ENVIRONMENTAL DECL | | NMENTAL LABELS AND DECLARATIONS. TYPE III | | |
| | | | | |

© Copyright 2022 ABB. All rights reserved.



| EPD Owner | ABB S.p.A. Via Luciano Lama, 33, 20099 Sesto San Giovanni (MI) – Italy www.abb.com |
|---------------------------------------|--|
| Manufacturer name and address | ABB S.p.A. Via E. Fermi 40 - 03100 Frosinone (FR) - Italy |
| Company contacts | EPD_ELSP@in.abb.com |
| Reference product | XT2 3P 160A circuit breaker IEC fixed version equipped with Ekip electronic trip unit |
| Description of the product | ABB's new Tmax XT series of Molded Case circuit-breakers, combine the fin- est protection that has always characterized ABB's molded case circuit breakers with the most precise metering and connectivity functionalities, providing designers, installers and end-users exclusive solutions for their daily needs. Suitable for applications from 160 A to 1600 A, the Tmax XT of- fers exceptional breaking capacity for all voltages and applications |
| | The functional unit to this study is a single circuit breaker (including its pack- aging and accessories), to protect during 20 years of the installation against overloads and short-circuits in circuit with assigned voltage U and rated cur- rent In. This protection is ensured in accordance with the following parame- ters |
| Functional unit | IEC Type Rated voltage [V]: 690 Rated current [A]: 160 Rated breaking capacity [kA]: 200 Number of poles: 3/4 Tripping Curve: L, S, I |
| Other products covered | XT2 Fixed Circuit Breakers of types [IEC & UL] N/S/H/L/V and ratings 1.6A to 160A / 3poles /4poles |
| Reference lifetime | 20 years |
| Product category | Electrical, Electronic and HVAC-R Products |
| Use Scenario | The use phase has been modeled based on the sales mix data (2021), and the corresponding low voltage electricity countries mix |
| Geographical representativeness | Raw materials & Manufacturing: [Europe / Global] Assembly: [Italy] Distribution / Use: [Global] specific sales mix EoL: [Global] |
| Technological representa- tiveness | Materials and processes data are specific to the production of XT2 circuit breaker |
| LCA Study | This study is based on the LCA study described in the LCA report 1SDH002210A1001 |
| EPD type | Products family declaration |
| EPD scope | "Cradle to grave" |
| Year of reported primary data | 2021 |
| LCA software | SimaPro 9.3.0.3 (2022) |
| LCI database | Ecoinvent v3.8 (2021) |
| LCIA methodology | EN 15804:2012+A2:2019 |
| Leix methodology | |

| STATUS | SECURITY LEVEL | PEP ECOPASSPORT REG. NUMBER | DOCUMENT ID. | REV. | LANG. | PAGE |
|--|----------------|-----------------------------|-----------------|-------|-------|------|
| Approved | Public | ABBG-00070-V01.01-EN | 1SDH002213A1002 | A.003 | en | 2/17 |
| © Copyright 2022 ABB. All rights reserved. | | | | | | |



Contents

| ABB Purpose & Embedding Sustainability | 4 |
|---|------|
| General Information | 4 |
| XT2 product cluster | 5 |
| Constituent Materials | 6 |
| LCA background information | 7 |
| Functional unit and Reference Flow | 7 |
| System boundaries and life cycle stages | 7 |
| Temporal and geographical boundaries | 8 |
| Boundaries in the life cycle | 8 |
| Data quality | 8 |
| Environmental impact indicators | 8 |
| Allocation rules | 9 |
| Limitations and simplifications | 9 |
| Energy Models | 9 |
| Inventory analysis | 10 |
| Environmental impacts | .13 |
| Additional environmental information | 16 |
| References | . 17 |

| STATUS | SECURITY LEVEL | PEP ECOPASSPORT REG. NUMBER | DOCUMENT ID. | REV. | LANG. | PAGE |
|--|----------------|-----------------------------|-----------------|-------|-------|------|
| Approved | Public | ABBG-00070-V01.01-EN | 1SDH002213A1002 | A.003 | en | 3/17 |
| © Copyright 2022 ABB. All rights reserved. | | | | | | |





ABB Purpose & Embedding Sustainability

ABB is a leading global technology company that energizes the transformation of society and industry to achieve a more productive, sustainable future. By connecting software to its electrification, robotics, automation and motion portfolio, ABB pushes the boundaries of technology to drive performance to new levels. With a history of excellence stretching back more than 130 years, ABB's success is driven by about 105 thousand talented employees in over 100 countries.

ABB's Electrification business offers a wide-ranging portfolio of products, digital solutions and services, from substation to socket, enabling safe, smart and sustainable electrification. Offerings encompass digital and connected innovations for low voltage and medium voltage, including EV infrastructure, solar inverters, modular substations, distribution automation, power protection, wiring accessories, switchgear, enclosures, cabling, sensing and control.

ABB is committed to continually promoting and embedding sustainability across its operations and value chain, aspiring to become a role model for others to follow. With its ABB Purpose, ABB is focusing on reducing harmful emissions, preserving natural resources and championing ethical and humane behavior.



General Information

ABB's Frosinone factory represents a centre of excellence in ABB for the development and manufacture of low-voltage circuit breakers. The 150,000 square-meter facility with 800 employees is highly automated and produces more than three million circuit breakers every year. A Lighthouse Plant, selected by the Italian government as a model for digital transformation and Industry 4.0 strategies, Frosinone promotes smart, digitalized, and connected operations, increasing efficiency across the full value chain. Achieving zero production waste to landfill was a whole-factory program. Flexibility, lean production processes, capacity to efficiently and rapidly meet market demands, and process innovation are some of the most significant characteristics of this site

ABB IT-ELSP adopts and implements for its own activities an integrated

Quality/Environmental/Health Management System in compliance with the following standards:

- UNI EN ISO 9001/2015 Quality Management Systems Requirements
- UNI EN ISO 14001/2015 Environmental management systems Specification with guidance for use
- UNI EN ISO 45001:2018 Occupational Health and Safety Assessment Series Requirements
- SA 8000:2014 Social Accountability 8000 SA 8000

ABB offers a wide range of low voltage Circuit Breakers for any application, also distribution. The primary scope of Low Voltage Circuit Breakers is to isolate parts of an electrical distribution system in the event of abnormal conditions. Abnormal conditions are generally caused by faults on a system which can lead to dangerous situations for both people and the system itself. In addition to providing system protection, circuit breakers enable parts of the electrical distribution to be isolated for operation and maintenance.

In the factory, the different components and subassemblies are assembled on the manufacturing line. All components and subassemblies are produced by ABB's suppliers and are only assembled in the factory.

| © Copyright 2022 ABB. All rights reserved. | | | | | | |
|--|----------------|-----------------------------|-----------------|-------|-------|------|
| Approved | Public | ABBG-00070-V01.01-EN | 1SDH002213A1002 | A.003 | en | 4/17 |
| STATUS | SECURITY LEVEL | PEP ECOPASSPORT REG. NUMBER | DOCUMENT ID. | REV. | LANG. | PAGE |



XT2 product cluster

ABB's new Tmax XT series of Molded Case circuit-breakers, combine the finest protection that has always characterized ABB's molded case circuit breakers with the most precise metering and connectivity functionalities, providing designers, installers and end-users exclusive solutions for their daily needs. Suitable for applications from 160 A to 1600 A, the Tmax XT offers exceptional breaking capacity for all voltages and applications. Combined with high-precision electronic relays of the smallest sizes, the new series protects equipment investments and ensures uninterrupted operation and high availability. Product cluster XT2 analyzed in this LCA includes both IEC and UL types

XT2 product ratings

| Circuit breaker | XT2 IEC Type | XT2 UL Type |
|--|--------------|-------------|
| Rated voltage U [V] | 690 | 600 |
| Rated current In [A] | 160 | 125 |
| Rated short circuit breaking current Icu [kA] | 200 | 200 |
| Number of poles | 3/4 | 3/4 |

Table 1: Technical characteristics of XT2 circuit breakers (Refer Technical catalogue for complete details).

Packaging is common for all variants of the XT2 breakers and weighs 151.4g, with the following substance composition:

| Material | Unit | Total | % |
|----------------------|------|-------|--------|
| Corrugated Cardboard | g | 137.7 | 90.95% |
| Polyethylene | g | 11.5 | 7.60% |
| Paper | g | 2.2 | 1.45% |

Table 2: Weight of packaging materials XT2

No cut-off criteria have been applied to the analysis of the product and its packaging. Additional packaging for semifinished products along the supply chain haven't been considered.

Official declarations LB-DT 17-21D [11] and LB-DT 18-21D [12] states compliance of ABB molded case circuit breakers and air circuit breakers respectively to RoHS II and REACH regulations; annex 1SDL000571R0 [13] provides exemptions considered for RoHS II while annex 1SDL000572R0 [14] lists REACH substances present in a concentration above 0,1% adding reference to products where involved parts are mounted.

| STATUS | SECURITY LEVEL | PEP ECOPASSPORT REG. NUMBER | DOCUMENT ID. | REV. | LANG. | PAGE |
|--|----------------|-----------------------------|-----------------|-------|-------|------|
| Approved | Public | ABBG-00070-V01.01-EN | 1SDH002213A1002 | A.003 | en | 5/17 |
| © Copyright 2022 ABB. All rights reserved. | | | | | | |





Constituent Materials

XT2 – Circuit Breaker with Electronic Trip Unit

For electronic group the representative product is XT2 3Pole N-S-H-L-V type 160A IEC Fixed Circuit Breaker with Ekip trip unit which weighs 1.92kg including its installed accessories, paper documentation and packaging. This configuration of the product is highest sold and hence chosen as the reference product.

| Materials | Name | IEC 62474 MC | [g] | Weight % |
|-----------|---|--------------|------|----------|
| | Steel | M-119 | 543 | 28.2% |
| Metals | Cu and CU alloys | M-121 | 283 | 14.7% |
| Metals | Stainless Steel | M-100 | 17 | 0.9% |
| | Precious metals | M-159 | 9 | 0.4% |
| | Unsaturated Polyester | M-301 | 547 | 28.4% |
| | Polyamide (PA) | M-258 | 82 | 4.2% |
| | Polycarbonate (PC) | M-254 | 19 | 1.0% |
| | Polyethylene Terephthalate (PET) | M-259 | 11 | 0.6% |
| | Polyethylene (PE) | M-251 | 49 | 2.5% |
| Plastics | Acrylonitrile Butadiene Styrene (ABS) | M-256 | 4 | 0.2% |
| | Elastomer | M-320 | 39 | 2.0% |
| | PC-ABS | M-231 | 40 | 2.1% |
| | PC-PTFE-GF (Other filled Thermoplastic) | M-299 | 3 | 0.2% |
| | Phenolic resin (Other Duromer) | M-319 | 22 | 1.1% |
| | Polybutylene Terephthalate (PBT) | M-261 | 25 | 1.3% |
| Others | Paper | M-341 | 214 | 11.1% |
| oulers | Other | N/A | 20 | 1.1% |
| | | | 1927 | 100% |

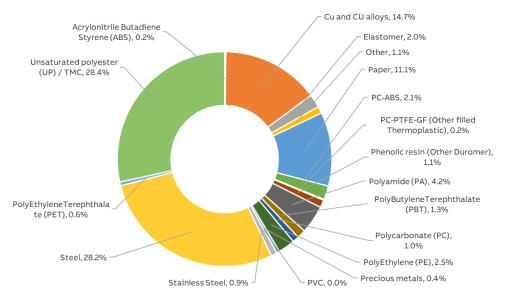
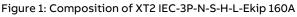


Table 3: Weight of materials XT2 IEC-3P-N-S-H-L-V-Ekip 160A



| STATUS | SECURITY LEVEL | PEP ECOPASSPORT REG. NUMBER | DOCUMENT ID. | REV. | LANG. | PAGE |
|----------|------------------------------|-----------------------------|-----------------|-------|-------|------|
| Approved | Public | ABBG-00070-V01.01-EN | 1SDH002213A1002 | A.003 | en | 6/17 |
| | 22 ABB. All rights reserved. | | | | | |



| _ |
|---|
| • |
| • |
| |
| |
| |
| |

LCA background information

Functional unit and Reference Flow

The functional unit is the reference unit used to quantify the performance of the service delivered by a product to the user. The main purpose of the functional unit is to provide a reference to which inputs and outputs are related in the LCA.

The functional unit to this study is a single circuit breaker (including its packaging and accessories), to protect during 20 years of the installation against overloads and short-circuits in circuit with assigned voltage U and rated current In (see chapter 1.3, table 1). This protection is ensured in accordance with the following parameters:

| Number of poles | 3/4 |
|------------------------------|---------|
| Rated breaking capacity [kA] | 200 |
| Tripping Curve | L, S, I |

The Reference Flow of the study is a single circuit breaker (including its packaging and accessories) with mass described in table 3.

System boundaries and life cycle stages

The life cycle of the Low Voltage Circuit Breaker, an EEPS (Electronic and Electrical Products and Systems), is a "from cradle to grave" analysis and covers the following main life cycle stages: manufacturing, including the relevant acquisition of raw material, preparation of semi-finished goods, etc. and processing steps; distribution; installation, including the relevant steps for the preparation of the product for use; use including the required maintenance steps within the RSL (reference service life of the product) associated to the reference product; end-of-life stage, including the necessary steps until final disposal or recovery of the product system.

The following table shows the stages of the product life cycle and the information stages according to EN 50693:2019 [3] for the evaluation of electronic and electrical products and systems.

| Manufacturing | Distribution | Installation | Use | End-of-Life (EoL) |
|----------------------------------|------------------------|-----------------------|-------------|-----------------------------|
| Acquisition of raw materials | | | | |
| Transport to manufacturing site | Transport to distribu- | Installation | | Deinstallation |
| Components/parts manufacturing | tor/logistic center | EoL treat- ment of | Usage | Collection and transport |
| Assembly | Transport to place of | generated | Maintenance | |
| Packaging | use | waste (packaging) | | EoL treat- ment |
| EoL treatment of generated waste | | | | |

Table 4: Phases for the evaluation of construction products according to EN50693:2019 [3].

| STATUS | SECURITY LEVEL PEP ECOPASSPORT REG. NUMBER | | DOCUMENT ID. | REV. | LANG. | PAGE | | |
|--|--|----------------------|-----------------|-------|-------|------|--|--|
| Approved | Public | ABBG-00070-V01.01-EN | 1SDH002213A1002 | A.003 | en | 7/17 | | |
| © Copyright 2022 ABB. All rights reserved. | | | | | | | | |



Temporal and geographical boundaries

The ABB component suppliers are sourced all over the world. All primary data collected are from 2021, which is a representative production year. Secondary data are also representative for this year, as provided by ecoinvent [6].

The selected ecoinvent [6] processes in the LCA model have a global representativeness, due to the unclear origin of each component. In this way, a conservative approach has been adopted.

Boundaries in the life cycle

As indicated in the PCR capital goods such as buildings, machinery, tools and infrastructure, the packaging for internal transport which cannot be allocated directly to the production of the reference product, may be excluded from the system boundary.

Infrastructures, when present, such as processes deriving from the ecoinvent [6] database have not been excluded.

Data quality

In this LCA, both primary and secondary data are used. Site specific foreground data have been provided by ABB. Main data sources are the bill of materials & drawings which are available on the ERP (SAP) & Windchill. For all processes for which primary are not available, generic data originating from the ecoinvent database [6], allocation cut-off by classification, are used. The ecoinvent database available in the SimaPro software [7] is used for the calculations.

The data quality characterized by quantitative and qualitative aspects, is presented in Appendix 1. Each data quality parameter has been rated according to DQR tables from Chapter 7.19.2.2 of the Product Environmental Footprint Guide v.6.3 to give an indication of geography, technology and temporal representativeness.

Environmental impact indicators

The information obtained from the inventory analysis is aggregated according to the effects related to the various environmental issues. According to "PCR-ed4-EN-2021 09 06" and EN 50693 [3] the environmental impact indicators must be determined using the characterization factors and impact assessment methods specified in EN 15804:2012+A2:2019 [8].

PCR-ed4-EN-2021 09 06 and the EN 50693:2019 [3] standard establish four indicators for climate change: Climate change (total) which includes all greenhouse gases; Climate change (fossil fuels); Climate change (biogenic) which includes the emissions and absorption of biogenic carbon dioxide and biogenic carbon stored in the product; Climate change (land use) - land use and land use transformation. Other indicators as per the PCR[1].

| STATUS | SECURITY LEVEL | PEP ECOPASSPORT REG. NUMBER | DOCUMENT ID. | REV. | LANG. | PAGE |
|----------|---------------------------------------|-----------------------------|-----------------|-------|-------|------|
| Approved | Public | ABBG-00070-V01.01-EN | 1SDH002213A1002 | A.003 | en | 8/17 |
| | PUDIIC 2 ABB. All rights reserved. | ABBG-00070-V01.01-EN | 1SDH002213A1002 | A.003 | en | 8/1/ |



Allocation rules

Allocation coefficients are based on the XT2 line's occupancy area for electricity and methane consumption as well as the total amount of waste generated by the production line.

The total number of operators was considered for water consumption. All these flows have been allocated and divided by the total number of XT2 circuit breakers produced in 2021.

Limitations and simplifications

Raw materials life cycle stage includes the extraction of raw materials as well as the transport distances to the manufacturing suppliers. These distances are assumed to be 1000 km as per the PCR. This distance has been added to the one already included in the market processes used for the model, as a result of a conservative choice made by the LCA operators.

Application of grease lubricant on the circuit breakers operating mechanism has been excluded since it is negligible. Surface treatments like galvanizing, tin and silver plating as well as their related transport processes (back and forth from the finishing suppliers) have been considered in the LCA model. Specific phosphate surface treatment, Stearate coating have been excluded by operational choice. Scraps for metal working and plastic processes are included when already defined in ecoinvent[6].

Printed circuit boards (PCB) have been modelled with a representative cluster dataset including: every single component, the unpopulated board as well as the surface mounting technology (SMD) process. For some components with no equivalent on ecoinvent database[6], the dataset "Electronic component, passive, unspecified {GLO}| market for | Cut-off, S" was used.

| LCA Stage | EN 15804:2012 +A2:2019 module | Energy model | Notes |
|--|--|--|---|
| Raw material extraction and processing | A1-A2 | Electricity, {RER} market group for Cut-off Electricity, {GLO} market group for Cut-off | Based on materials and sup- plier's locations |
| Manufacturing | A3 | Electricity, {IT} market for Cut- off | Specific Energy model for ABB Frosinone manufactur- ing plant, 100% renewable |
| Installation (Packaging EoL) | A5 | Electricity, {GLO} market group for Cut-off | |
| Use Stage | B1 | Electricity, [country]x market for Cut-off, S ** | Low voltage, based on 2021 country sales mix |
| EoL | C1-C4 | Electricity, {GLO} market group for Cut-off | |

Energy Models

Table 5: Energy models used in each LCA stage

** Please refer the use phase page 14 for further description

| STATUS | SECURITY LEVEL | PEP ECOPASSPORT REG. NUMBER | DOCUMENT ID. | REV. | LANG. | PAGE | | |
|--|----------------|-----------------------------|-----------------|-------|-------|------|--|--|
| Approved | Public | ABBG-00070-V01.01-EN | 1SDH002213A1002 | A.003 | en | 9/17 | | |
| © Copyright 2022 ABB. All rights reserved. | | | | | | | | |



| < | |
|----------|--|
| \equiv | |

Inventory analysis

In this LCA, both primary and secondary data are used. Site specific foreground data have been provided by ABB. For data collection, Bills of Material (BOM) extracted from ABB's internal SAP software were used. They are a list of all the components and assemblies that constitute the finished product, organized by level. Each item is matched with its code, quantity, weight and supplier. The BOMs were then processed, adding material, surface area and other weight data, taken from technical drawings. Finally, the manufacturing process and surface treatment were assigned, according to information provided by R&D personnel. Road distances between the suppliers and ABB were calculated using Google Maps, and marine distances using Distances & Time (Searates).

All primary data collected from ABB are from 2021, which was a representative production year. The ecoinvent cut-off by classification system processes [6] are used to represent the LCA model

Due to the large amounts of components in the Circuit Breaker, raw material inputs have been modelled with data from ecoinvent[6] representing either a European [RER] or Global [RoW] market coverage based on the supplier's location. These datasets are assumed to be representative.

Manufacturing stage

The Circuit Breakers are composed of a multitude of components, all of which are made from of numerous materials. Most of the inputs to the products' manufacturing stage are already produced component parts.

All the circuit breaker's components have been modelled according to their specific raw materials and manufacturing processes.

The single use packaging as well as paper documentation are also included in the analysis in the manufacturing stage. ABB receives packaging components from outside suppliers and packages the circuit breakers before shipping them.

Most of the inputs to the products' manufacturing stage are already produced component parts from the supply chain. In the ABB manufacturing plant, the different components and subassemblies are assembled into the circuit breaker. All the semi-finished and ancillary products are produced by ABB's suppliers

The entire supplier's network has been modelled with the calculation of each transportation stage, from the first manufacturing supplier to the next.

All the distances from the last subassembly suppliers' factories to the ABB manufacturing facility have been calculated.

In the ABB factory, the different components and subassemblies are assembled into the circuit breaker. All the semi-finished and ancillary products are produced by ABB's suppliers.

The energy mix used for the production phase is representative for ABB Frosinone production site and includes renewable energy only (Hydroelectric + Wind + Solar).

The complete energy mix has been modeled considering the GSE report on energy origins provided to ABB for the year 2021.

| STATUS | SECURITY LEVEL | PEP ECOPASSPORT REG. NUMBER | DOCUMENT ID. | REV. | LANG. | PAGE | | |
|--|----------------|-----------------------------|-----------------|-------|-------|-------|--|--|
| Approved | Public | ABBG-00070-V01.01-EN | 1SDH002213A1002 | A.003 | en | 10/17 | | |
| © Copyright 2022 ABB. All rights reserved. | | | | | | | | |



Distribution

The transport distances from ABB manufacturing plant to the distribution centers (regional distribution centers / local sales organizations) have been calculated considering the specific reference products sales mix data from 2021 (SAP ERP sales data as a source). Reference product distribution is representative of the entire size and equivalent to distribution of other products listed in the extrapolation tables

The other parameter affecting the environmental impact for this LCA stage is the total mass of the product (including its packaging). Different mass values for each specific configuration covered by this study have been considered in the model.

An additional 10% distance by road has been considered to cover the last distribution stage to the end customer (usage location).

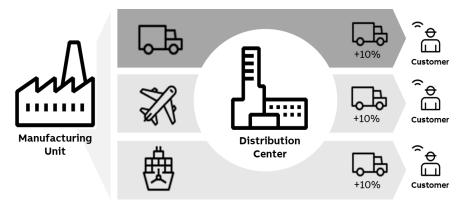


Figure 2: Distribution methodology.

Installation

The installation phase only implies manual activities, and no energy is consumed. This phase also includes the disposal of the packaging of the Low Voltage Circuit Breaker.

All the components needed to install the product (mounting hardware, phase barriers etc) have been included in the analysis.

For the disposal of the packaging after installation of the circuit breaker at the end of its life, a transport distance of 1000 km (according to PCR [1]) was assumed.

The actual disposal site is unknown and is managed by the customer. The disposal scenario of the packaging was calculated based on the latest Eurostat data (EU-27) available.

| STATUS | SECURITY LEVEL | CURITY LEVEL PEP ECOPASSPORT REG. NUMBER | | REV. | LANG. | PAGE | | |
|--|----------------|--|-----------------|-------|-------|-------|--|--|
| Approved | Public | ABBG-00070-V01.01-EN | 1SDH002213A1002 | A.003 | en | 11/17 | | |
| © Copyright 2022 ABB. All rights reserved. | | | | | | | | |



Use

During the use phase, circuit breakers dissipate some electricity due to power losses. The respective energy for each specific configuration of the entire product family has been calculated according to the data provided in the catalogue of the circuit breaker and following the PCR [1] & PSR [2] rules:

The Energy model used for this phase was built based on the 2021 actual sales mix data for the entire product range (SAP ERP sales data as a source). This approach has been taken since this list of countries will be the most representative also for the other products listed in the extrapolation tables.

From Ecoinvent [6] database, the low voltage electricity country mix for each country(x) has been selected with its respective percentage on the total sales mix (Electricity, low voltage [country]x | market for | Cut-off, S).

| Parameters | | |
|----------------------------|---------|------|
| lu | [A] | 250 |
| lu | [%] | 50 |
| h/year | [h] | 8760 |
| RSL | [years] | 20 |
| Time operating coefficient | [%] | 30 |

Table 6: Use phase parameters

The formula for the calculation of the electricity consumed is shown below and it is described as follows, where P_{use} is the power consumed by the switch at a given value of current:

$$E_{use} [kWh] = \frac{P_{use} * 8760 * RSL * \alpha}{1000}$$

The above calculations have been performed according to the number of poles (3) on which relevant current flows during use phase.

The Energy model used for this phase has been modelled based on the 2021 actual sales mix data (SAP ERP sales data as a source). From Ecoinvent [6] database, the low voltage electricity country mix for each country(x) has been selected with its respective percentage on the total sales mix (Electricity, low voltage [country]x | market for | Cut-off, S).

Since no maintenance happens during the use phase, the environmental impacts linked to this procedure have been considered as null in the analysis.

End of life

The end-of-life stage is modelled according to PCR [1] and IEC/TR 62635 [9]. The percentages for end-of-life treatments of materials are taken from IEC/TR 62635 [9].

Since no specific data is available, the transport distances from the place of use to the place of disposal are assumed to be 1000 km (local/domestic transport by lorry, according to PCR [1]).

| STATUS | SECURITY LEVEL PEP ECOPASSPORT REG. NUMBER | | DOCUMENT ID. | REV. | LANG. | PAGE | | |
|--|--|----------------------|-----------------|-------|-------|-------|--|--|
| Approved | Public | ABBG-00070-V01.01-EN | 1SDH002213A1002 | A.003 | en | 12/17 | | |
| © Copyright 2022 ABB. All rights reserved. | | | | | | | | |





Environmental impacts

The following table show the environmental impact indicators of the life cycle of a single XT2 circuit breaker (IEC type) N-S-H-L-V 160A with TMA trip unit, as indicated by PCR [1] and EN 50693:2019 [3]. The indicators are divided into the contribution of the processes to the different stages (manufacturing, distribution, installation, use and end-of-life).

| Impact category | Unit | Total | Manuf | Distr | Install | Use | EoL |
|--------------------|-----------------|----------|----------|----------|----------|----------|----------|
| GWP-total | kg CO2 eq | 2.61E+02 | 1.46E+01 | 2.58E+00 | 7.23E-02 | 2.43E+02 | 6.18E-01 |
| GWP-fossil | kg CO2 eq | 2.57E+02 | 1.45E+01 | 2.58E+00 | 2.45E-02 | 2.39E+02 | 5.90E-01 |
| GWP-biogenic | kg CO2 eq | 3.44E+00 | 3.06E-02 | 1.01E-03 | 4.78E-02 | 3.33E+00 | 2.81E-02 |
| GWP-luluc | kg CO2 eq | 4.75E-01 | 1.72E-02 | 2.23E-04 | 5.55E-06 | 4.57E-01 | 3.28E-04 |
| ODP | kg CFC11 eq | 1.60E-05 | 2.66E-06 | 5.89E-07 | 3.39E-09 | 1.27E-05 | 4.77E-08 |
| AP | mol H+ eq | 1.32E+00 | 2.44E-01 | 1.35E-02 | 7.85E-05 | 1.06E+00 | 2.54E-03 |
| EP-freshwater | kg P eq | 1.45E-01 | 2.48E-02 | 4.49E-05 | 1.01E-06 | 1.20E-01 | 1.05E-04 |
| EP-marine | kg N eq | 2.25E-01 | 2.81E-02 | 4.88E-03 | 5.38E-05 | 1.90E-01 | 1.90E-03 |
| EP-terrestrial | mol N eq | 2.25E+00 | 3.25E-01 | 5.34E-02 | 2.94E-04 | 1.87E+00 | 6.05E-03 |
| POCP | kg NMVOC eq | 6.23E-01 | 8.95E-02 | 1.40E-02 | 9.27E-05 | 5.18E-01 | 1.76E-03 |
| ADP-m&m | kg Sb eq | 1.09E-02 | 9.40E-03 | 1.15E-06 | 3.44E-08 | 1.48E-03 | 5.21E-07 |
| ADP-fossil | МЈ | 3.88E+03 | 2.10E+02 | 3.65E+01 | 2.24E-01 | 3.63E+03 | 5.36E+00 |
| WDP | m3 | 5.37E+01 | 7.98E+00 | 3.75E-02 | 1.86E-03 | 4.57E+01 | 4.53E-02 |
| PENRE | MJ | 3.86E+03 | 1.91E+02 | 3.65E+01 | 2.24E-01 | 3.62E+03 | 5.36E+00 |
| PENRM | МЈ | 1.90E+01 | 1.90E+01 | 0.00E+00 | 0.00E+00 | 0.00E+00 | 0.00E+00 |
| PENRT | MJ | 3.88E+03 | 2.10E+02 | 3.65E+01 | 2.24E-01 | 3.62E+03 | 5.36E+00 |
| PERE | МЈ | 5.92E+02 | 2.35E+01 | 1.51E-01 | 3.16E-03 | 5.68E+02 | 3.80E-01 |
| PERM | MJ | 3.27E+00 | 3.27E+00 | 0.00E+00 | 0.00E+00 | 0.00E+00 | 0.00E+00 |
| PERT | МЈ | 5.96E+02 | 2.68E+01 | 1.51E-01 | 3.16E-03 | 5.68E+02 | 3.80E-01 |
| SM | kg | 4.65E-01 | 4.65E-01 | 0.00E+00 | 0.00E+00 | 0.00E+00 | 0.00E+00 |
| RSF | МЈ | 0.00E+00 | 0.00E+00 | 0.00E+00 | 0.00E+00 | 0.00E+00 | 0.00E+00 |
| NRSF | MJ | 0.00E+00 | 0.00E+00 | 0.00E+00 | 0.00E+00 | 0.00E+00 | 0.00E+00 |
| FW | m3 | 2.70E+00 | 2.24E-01 | 1.39E-03 | 6.09E-05 | 2.47E+00 | 1.78E-03 |
| HWD | kg | 4.95E-03 | 1.79E-03 | 9.63E-05 | 5.37E-07 | 3.05E-03 | 7.25E-06 |
| N-HWD | kg | 1.77E+01 | 3.24E+00 | 3.59E-01 | 3.47E-02 | 1.31E+01 | 9.23E-01 |
| RWD | kg | 1.25E-02 | 6.84E-04 | 2.58E-04 | 1.49E-06 | 1.15E-02 | 2.48E-05 |
| MfR | kg | 1.46E+00 | 2.99E-01 | 0.00E+00 | 1.20E-01 | 0.00E+00 | 1.04E+00 |
| MfER | kg | 6.70E-02 | 0.00E+00 | 0.00E+00 | 1.74E-02 | 0.00E+00 | 4.95E-02 |
| Efp | disease inc. | 6.70E-06 | 1.11E-06 | 5.11E-08 | 1.71E-09 | 5.49E-06 | 4.37E-08 |
| IrHH | kBq U-235 eq | 4.51E+01 | 1.64E+00 | 1.66E-01 | 1.13E-03 | 4.32E+01 | 3.39E-02 |
| ETX FW | CTUe | 5.69E+03 | 2.57E+03 | 2.04E+01 | 2.70E-01 | 3.09E+03 | 9.17E+00 |
| HTX CE | CTUh | 1.20E-07 | 5.07E-08 | 2.96E-10 | 6.97E-12 | 6.80E-08 | 5.06E-10 |
| HTX N-CE | CTUh | 4.92E-06 | 2.66E-06 | 3.19E-08 | 3.09E-10 | 2.20E-06 | 3.08E-08 |
| IrLS | Pt | 7.06E+02 | 1.44E+02 | 8.30E+00 | 2.55E-01 | 5.49E+02 | 4.39E+00 |

Table 7: Impact indicators for XT2 IEC-3P-N-S-H-L-V Ekip 160A

| STATUS | SECURITY LEVEL | PEP ECOPASSPORT REG. NUMBER | DOCUMENT ID. | REV. | LANG. | PAGE | |
|--|----------------|-----------------------------|-----------------|-------|-------|-------|--|
| Approved | Public | ABBG-00070-V01.01-EN | 1SDH002213A1002 | A.003 | en | 13/17 | |
| © Copyright 2022 ABB. All rights reserved. | | | | | | | |



| Impact category | Unit | XT2-IEC-3P- N-S-H-L-V- Ekip-160A |
|--|------|-------------------------------------|
| Biogenic Carbon content of the product | kg | 3.49E-02 |
| Biogenic Carbon content of the associated packaging | kg | 2.91E-02 |

Table 8: Inventory flow other indicators

Environmental impact indicators

| GWP-total | Global Warming Potential total (Climate change) |
|----------------|---|
| GWP-fossil | Global Warming Potential fossil |
| GWP-biogenic | Global Warming Potential biogenic |
| GWP-luluc | Global Warming Potential land use and land use change |
| ODP | Depletion potential of the stratospheric ozone layer |
| AP | Acidification potential |
| EP-freshwater | Eutrophication potential - freshwater compartment |
| EP-marine | Eutrophication potential - fraction of nutrients reaching marine end compartment |
| EP-terrestrial | Eutrophication potential -Accumulated Exceedance |
| POCP | Formation potential of tropospheric ozone |
| ADP-m&m | Abiotic Depletion for non-fossil resources potential |
| ADP-fossil | Abiotic Depletion for fossil resources potential, WDP |
| WDP | Water deprivation potential. |

Resource use indicators

| PENRE | Use of non-renewable primary energy excluding renewable prima- ry energy resources used as raw material |
|-------|---|
| PENRM | Use of non-renewable primary energy resources used as raw ma- terial |
| PENRT | Total use of non-renewable primary energy resources (primary energy and primary energy resources used as raw materials) |
| PERE | Use of renewable primary energy excluding non-renewable prima- ry energy resources used as raw material |
| PERM | Use of renewable primary energy resources used as raw material |
| PERT | Total use of renewable primary energy resources (primary energy and primary energy resources used as raw materials) |

Secondary materials, water and energy resources

| SM | Use of secondary materials |
|------|--------------------------------------|
| RSF | Use of renewable secondary fuels |
| NRSF | Use of non-renewable secondary fuels |
| FW | FW: Net use of fresh water |

Waste category indicators

| HWD | Hazardous waste disposed |
|-------|------------------------------|
| N-HWD | Non-hazardous waste disposed |
| RWD | Radioactive waste disposed |

| STATUS | SECURITY LEVEL | PEP ECOPASSPORT REG. NUMBER | DOCUMENT ID. | REV. | LANG. | PAGE | | |
|--|----------------|-----------------------------|-----------------|-------|-------|-------|--|--|
| Approved | Public | ABBG-00070-V01.01-EN | 1SDH002213A1002 | A.003 | en | 14/17 | | |
| © Copyright 2022 ABB. All rights reserved. | | | | | | | | |



Output flow indicators

| MfR | Materials for recycling |
|------------------|---|
| MfER | Materials for energy recovery |
| Other indicators | |
| Efp | Emissions of Fine particles |
| IrHH | Ionizing radiation, human health |
| ETX FW | Ecotoxicity, freshwater |
| HTX CE | Human toxicity, carcinogenic effects |
| HTX N-CE | Human toxicity, non-carcinogenic effects |
| IrLS | Impact related to Land use / soil quality |

Extrapolation for Homogeneous environmental family

This LCA covers different build configurations than representative product. All the analyzed configurations have the same main functionality, product standards and manufacturing technology.

The different life cycle stages can be extrapolated to other products of the same homogeneous environmental family by applying a rule of proportionality to the parameters in the following tables, divided by different life cycle stages.

LCA Phase: manufacturing

| IEC/UL | 3P/4P | Trip Unit | Breaking Capacity | GWP-total | GWP-fossil | GWP-biogenic | GWP-luluc | ODP | AP | EP-freshwater | EP-marine | EP-terrestrial | РОСР | ADP-minerals & metals | ADP-fossil | WDP |
|--------|-------|-----------|----------------------|-----------|------------|--------------|-----------|------|------|---------------|-----------|----------------|------|--------------------------|------------|------|
| IEC | 3P | Ekip TU | N-S-H-L-V | 1.00 | 1.00 | 1.00 | 1.00 | 1.00 | 1.00 | 1.00 | 1.00 | 1.00 | 1.00 | 1.00 | 1.00 | 1.00 |
| IEC | 4P | Ekip TU | N-S-H-L-V | 1.28 | 1.27 | 2.89 | 1.27 | 1.19 | 1.34 | 1.32 | 1.29 | 1.31 | 1.31 | 1.33 | 1.28 | 1.29 |
| UL | 3P | Ekip TU | N-S-H-L-V | 1.01 | 1.01 | 1.00 | 1.00 | 1.00 | 1.00 | 1.00 | 1.01 | 1.00 | 1.01 | 1.00 | 1.01 | 1.02 |
| UL | 4P | Ekip TU | N-S-H-L-V | 1.29 | 1.29 | 2.89 | 1.27 | 1.19 | 1.35 | 1.32 | 1.30 | 1.31 | 1.31 | 1.33 | 1.29 | 1.30 |

Table 9a: Extrapolation factors for Manufacturing stage Reference product: IEC-3P-N-S-H-L-V-Ekip TU 160A

LCA Phase: Distribution

| Circuit Breaker | IEC/UL | 3P/4P | Trip Unit | Breaking Capacity | LCA Phase | ALL |
|--------------------------|--------|-------|-----------|----------------------|-----------|------|
| IEC-3P-N-S-H-L-V-Ekip TU | IEC | 3P | Ekip TU | N-S-H-L-V | u | 1.00 |
| IEC-4P-N-S-H-L-V-Ekip TU | IEC | 4P | Ekip TU | N-S-H-L-V | bution | 1.11 |
| UL-3P-N-S-H-L-V-Ekip TU | UL | 3P | Ekip TU | N-S-H-L-V | Distrik | 1.00 |
| UL-4P-N-S-H-L-V-Ekip TU | UL | 4P | Ekip TU | N-S-H-L-V | ö | 1.11 |

Table 9b: Extrapolation factors for Manufacturing stage Reference product: IEC-3P-N-S-H-L-V-Ekip TU 160A

| STATUS | SECURITY LEVEL | PEP ECOPASSPORT REG. NUMBER | DOCUMENT ID. | REV. | LANG. | PAGE | |
|--|----------------|-----------------------------|-----------------|-------|-------|-------|--|
| Approved | Public | ABBG-00070-V01.01-EN | 1SDH002213A1002 | A.003 | en | 15/17 | |
| © Copyright 2022 ABB. All rights reserved. | | | | | | | |



LCA Phase: Installation and use

| Installation phase impacts are common acr | ross all variants of the breaker. |
|---|-----------------------------------|
|---|-----------------------------------|

| IEC / UL | Trip Unit | In [A] | LCA Phase | Factor | | IEC / UL | Trip Unit | In [A] | LCA Phase | |
|-------------|--------------|-----------|--------------|--------|--|-------------|--------------|--------|--------------|--|
| | | 10 | USE | 0.01 | | | | 10 | | |
| | Ekip | 25 | | 0.07 | | | 25 | | | |
| IEC | | 63 | | 0.16 | | UL | Ekip | 40 | USE | |
| | | 100 | | 0.39 | | | OL EKIP | 60 | | |
| | | 160 | | 1.00 | | | | 100 | | |
| | | | | | | | | 125 | | |

Table 9c: Extrapolation factors for XT2 Circuit Breaker with Electronic trip units Reference product: IEC-3P-N-S-H-L-V-Ekip TU- Use Phase

LCA Phase: End of Life

| IEC/UL | 3P/4P | Trip Unit | Breaking Capacity | GWP-total | GWP-fossil | GWP-biogenic | GWP-luluc | ODP | AP | EP-freshwater | EP-marine | EP-terrestrial | РОСР | ADP-minerals & metals | ADP-fossil | WDP |
|--------|-------|-----------|----------------------|-----------|------------|--------------|-----------|------|------|---------------|-----------|----------------|------|--------------------------|------------|------|
| IEC | 3P | Ekip TU | N-S-H-L-V | 1.00 | 1.00 | 1.00 | 1.00 | 1.00 | 1.00 | 1.00 | 1.00 | 1.00 | 1.00 | 1.00 | 1.00 | 1.00 |
| IEC | 4P | Ekip TU | N-S-H-L-V | 1.28 | 1.27 | 1.52 | 1.28 | 1.19 | 1.35 | 1.32 | 1.29 | 1.31 | 1.31 | 1.33 | 1.28 | 1.27 |
| UL | 3P | Ekip TU | N-S-H-L-V | 1.01 | 1.01 | 1.00 | 1.00 | 1.00 | 1.00 | 1.00 | 1.01 | 1.00 | 1.01 | 1.00 | 1.01 | 1.02 |
| UL | 4P | Ekip TU | N-S-H-L-V | 1.29 | 1.29 | 1.52 | 1.29 | 1.19 | 1.35 | 1.32 | 1.30 | 1.31 | 1.31 | 1.33 | 1.30 | 1.29 |

Table 9d: Extrapolation factors for XT2 Circuit Breaker with Electronic trip units Reference product: IEC-3P-N-S-H-L-V-Ekip TU- EOL Phase

Additional environmental information

According to the waste treatment scenario calculation in Simapro[7], based on the recycling rate in the technical report IEC/TR 62635 Edition 1.0 [9] Table D.6, the following recyclability potentials were calculated. The recyclability potential is calculated based on the product weight (excluding packaging).

| | IEC-3P-N-S-H-L-V-Ekip TU 160A |
|-------------------------|----------------------------------|
| Recyclability potential | 58.3% |

Table 10: Recyclability potential of of XT2 IEC-3P-N-S-H-L-Ekip 160A

| STATUS | SECURITY LEVEL | PEP ECOPASSPORT REG. NUMBER | DOCUMENT ID. | REV. | LANG. | PAGE | | |
|--|----------------|-----------------------------|-----------------|-------|-------|-------|--|--|
| Approved | Public | ABBG-00070-V01.01-EN | 1SDH002213A1002 | A.003 | en | 16/17 | | |
| © Copyright 2022 ABB. All rights reserved. | | | | | | | | |



References

- [1] PCR "PEP-PCR-ed4-EN-2021_09_06" Product Category Rules for Electrical, Electronic and HVAC-R Products (published: 6th September 2021)
- [2] PSR "PSR-0005-ed2-EN-2016 03 29" SPECIFIC RULES FOR Electrical switchgear and control gear Solutions (Circuit breakers)
- [3] EN 50693:2019 Product category rules for life cycle assessments of electronic and electrical products and systems
- [4] ISO 14040:2006 Environmental management -Life cycle assessment Principles and framework
- [5] ISO 14044:2006 Environmental management Life cycle assessment Requirements and guidelines
- [6] ecoinvent v3.8 (2021). ecoinvent database version 3.8 (https://ecoinvent.org/)
- [7] SimaPro Software version 9.3.0.3 PRé Sustainability
- [8] UNI EN 15804:2012+A2:2019: Sustainability of constructions Environmental product declarations (September 2019).
- [9] IEC/TR 62635 Guidelines for end-of-life information provided by manufacturers and recyclers and for recyclability rate calculation of electrical and electronic equipment -Edition 1.0 2012-10
- [10] https://www.ecosystemspa.com/
- [11] LB-DT 17-21D RoHS II (MCCBs and ACBs)
- [12] LB-DT 18-21D REACH (MCCBs and ACBs)
- [13] 1SDL000571R0 Ver 01 RoHS Exemptions (MCCBs and ACBs)
- [14] 1SDL000572R0 Ver 01 SVHC present in excess of 0.1% (MCCBs and ACBs)

| status Approved | | | rev. A.003 | | PAGE 17/17 |
|--------------------|--------------------------|------------------|---------------|----|---------------|
| | BB. All rights reserved. | 13011002213A1002 | A.003 | en | 17717 |