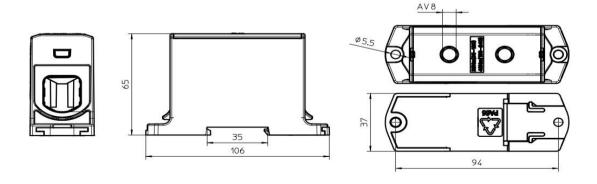




Product data						
Product code	VC05-0034		STK-code	1914130	EAN-code	6410019141306
Product name	OTL-connector	1xAl/Cu 240	Omm² (Grey)			
Wires	1xAl/Cu 240mi	m²				
Technical data						
Nominal current	Cu	425	A			
Nominal current	Al	380	A			
Nominal voltage		1000	V			
May Current (UC)	Cu	-	A		Control of the Contro	
Max. Current (US)	Al	-	A	VC05-0024		
Max. Voltage (US)		-	V	30 am CE		
Number of pole		1	pcs	GOULEN		
Max. Cross section		240	mm²			
Tightening torque	35-120 mm²	26	Nm			
	150-240 mm²	40	Nm			
	-	-	Nm		8	
	-	-	Nm			
Max. Operating tem	Max. Operating temperature		°C			
Weight		195	g			(E <sub>ROHS</sub> FI
IP-protection		IP20				RoHS
Standards		EN 61238-1	; EN60947-7-1			
Color/ Material-flame rating		Grey RAL 7035/ PA66-V0				
Mounting/ Connection		DIN-rail and	d screw (M5) mounting	g		
Description			, ,			

OTL-connectors are designed to be used connecting and branching aluminium and copper conductors. The body is made of tin plated aluminium.

## Drawing




Package					
Package	Вох	Pcs / Package	10	Weight [kg]	2,00
Length [mm]	210	Width [mm]	155	Height [mm]	105

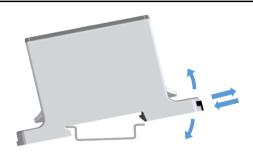


Product data									
Product code	Park days	I <sub>n Al</sub>	I <sub>n Cu</sub>	Un	US specific				
	Product name				I <sub>max Al</sub>	I <sub>max Cu</sub>	U <sub>max</sub>		
VC05-0034	OTL-connector 1xAl/Cu 240mm² (Grey)	380 A	425 A	1000 V	-	-	-		
VC05-0035	OTL-connector 1xAl/Cu 240mm² (Blue)	380 A	425 A	1000 V	-	-	-		
VC05-0036	OTL-connector 1xAl/Cu 240mm² (Yellow/Green)	380 A	425 A	1000 V	-	-	-		

## Installation

DIN-rail and screw (M5) mounting





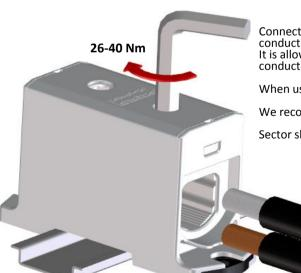


**DIN-rail mounting** Set the connector to DIN-rail. See picture. Push until "click" Removing
Release the slider and lift connector

**Screw mounting** Use max. Ø5 mm screw. See picture.



Connection							
Screw	Thread	M20	Tightening torque	35-120 mm <sup>2</sup>	26 Nm	Stripping length <b>L</b>	30 mm
CIAV	SW	8		150-240 mm <sup>2</sup>	40 Nm		
SW				-	-	] -	L ■
				-	-		
			Max. Wire cross section	on	240 mm <sup>2</sup>		



## Installation

Connector can be used for both copper- or aluminium conductors. With the Alconductors, It's recommended to use anti-corrosion paste. (e.g. Penetrox). It is allowed to use max. of three adjacent cross sections in one space (Copper conductors). The nominal max. cross section value must not be exceeded.

When used Al-conductors, it is allowed to use only one conductor/space.

We recommend a ferrule when using a fine-stranded conductor.

Sector shaped conductors must be pre-rounded before installation.

Each protective or neutral conductor must have their own conductor space. SFS 6000:2007 clause 810.7

Cross section and max. number of Cu- conductors / space (Al- conductors in parenthesis)											
1,5 mm2	2,5 mm2	6 mm2	10 mm2	16 mm2	25 mm2	35 mm2	50 mm2	The specified max. amount of conductors refers only to industrially			
1	-	-	-	-	-	3 (1)	3 (1)				
installed terminals.											
			70 mm2	95 mm2	120 mm2	150 mm2	185 mm2	240 mm2	300 mm2	400 mm2	
			3 (1)	2 (1)	2 (1)	1 (1)	1 (1)	1 (1)	-	-	